

Contents

- 3 The world is different now
- 3 Key takeaways
- 4 COVID-19's impact on consumer behavior
- 4 Increase in online shopping by shopper profile
- 5 Increase in online shopping by generation
- 6 Post-COVID online spending
- 7 Delivery promises that capture online sales
- 7 The value of a compelling promise
- 8 Delivery promises impact sales
- 9 Suboptimal delivery options drive consumers away
- 9 Fast shipping drives revenue
- 10 How retailers view fast, free shipping
- 10 Importance of fast shipping
- 10 Importance of free shipping
- 11 Delivery promises currently offered by retailers and brands
- 12 Top 5 reasons for not offering free shipping
- 12 Top 5 reasons for not offering fast shipping
- 13 The cost of doing nothing
- 14 Demographics & firmographics
- 14 2020 Flexe Omnichannel Consumer Survey Demographics
- 14 2020 Flexe Retailer and Brand Survey Firmographics
- 15 **Appendix**



The world is different now.

COVID-19 changed how we live, how we interact, and how we consume.

In March 2020, stores closed and sales moved online. The magnitude of that shift brought the industry to its knees. For the first time, the world paid attention to the supply chain.

New consumer buying behaviors are some of the most significant and lasting impacts of COVID-19. In Q4 2020, Flexe conducted two surveys to better understand those changes*:

The 2020 Flexe Omnichannel Consumer Survey, in which 500 consumers were asked about COVID-19's impact on their shopping behaviors and how delivery promises impact their purchasing decisions.

The 2020 Flexe Retailer and Brand Business Survey, in which 200+ retailers were surveyed about their eCommerce delivery options and what they are prioritizing as a result of consumer behavior in the last 12 months.

Key takeaways

- + eCommerce spiked and isn't slowing down: 69% of consumers say their online spending increased because of COVID-19 and hasn't slowed down.
- + Fast, free shipping is critical: 93% of consumers search elsewhere for free shipping; 85% search elsewhere for faster shipping.
- + Fast shipping increases sales: 57% of consumers say that Amazon Prime One-Day Delivery and Same-Day Delivery increase how much they purchase from Amazon.
- + Shopping cart abandonment is a logistics **problem:** Two of the top 3 reasons for shopping cart abandonment relate to logistics—shipping fees are too high and delivery times are too slow.
- + Same-day delivery keeps retailers up at **night:** 49% of retailers say Amazon Prime One-Day Delivery and Same-Day Delivery pose a threat to their business.

flexe.com

^{*}All data, unless otherwise cited, are from the 2020 Flexe Omnichannel Consumer Survey and the 2020 Flexe Retailer and Brand Business Survey

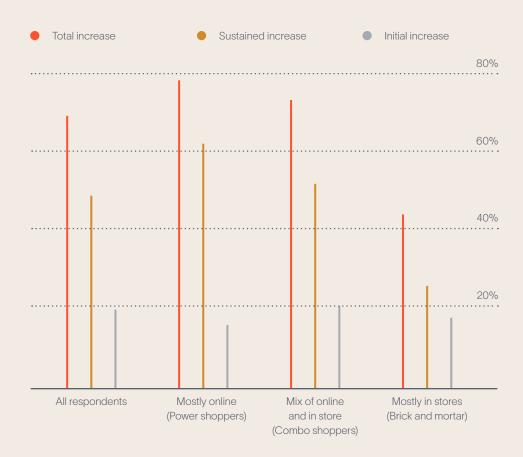
COVID-19's impact on consumer behavior

The "new normal" of retail is here. Fewer trips to the store means more online orders, with new buying behaviors and even higher expectations. The 2020 Flexe Omnichannel Consumer Survey asked consumers how COVID-19 changed their shopping behavior.

Online shopping increased because of COVID-19 and is still higher than it was pre-pandemic.

Sixty-nine percent of consumers report an increase in online shopping because of COVID-19, of which 49% say they continue to shop online more than they did before the pandemic.

Increase in spend by shopper profile



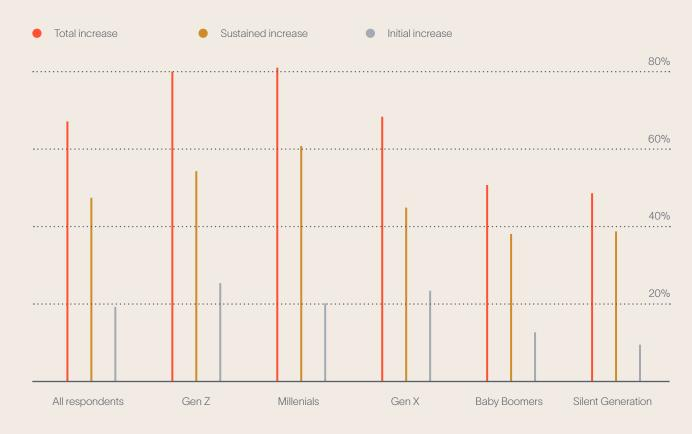
All Consumer Responses and Shopper Profiles: How has the COVID-19 pandemic impacted your online shopping behavior? (Appendix Table 1)

Increase in online shopping by generation

Millennials reported the highest sustained growth (62%), followed by Gen Z (56%) and Gen X (46%).

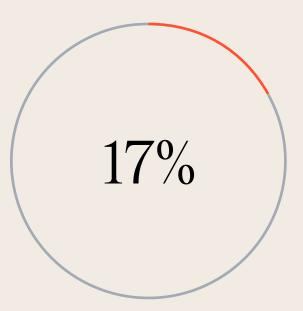
The Silent Generation and Baby Boomers, both of which said they mostly shop in-store, adapted—nearly 40% increased their online spend and shop online more now than before the pandemic.

eCommerce sales increased by 68% in 10 weeks; the same amount of growth as the previous 10 years.¹



All Consumer Responses and Generational Data: How has the COVID-19 pandemic impacted your online shopping behavior? (Appendix Table 2) 1. McKinsey & Company, McKinsey Quarterly: The Quickening 2020

Retailers get it: 68% of retailers say eCommerce sales are going to grow more than 20% in the next 12 months



Post-COVID online spending

Only 17% of consumers say their online spend will decrease, while 83% say it will either stay the same or increase.

All Consumer Responses and Shopper Profiles: How do you expect your online spending to change after the pandemic? (Appendix Table 3)



Delivery promises that capture online sales

Delivery promises are the shipping times and costs that retailers provide to shoppers for online orders. Consumers view delivery promises as a critical element when purchasing online.

The value of a compelling promise

Seventy-eight percent of consumers say free shipping is important and 53% say the same about fast shipping when making a purchase online. Power shoppers—those that mostly shop online as opposed to in-store—place an even higher premium on both; 86% on free and 67% on fast.

53% of consumers say fast shipping is important

78% of consumers say free shipping is important

All Consumer Responses: How important are each of the following when making an online purchase? (Appendix Table 4)

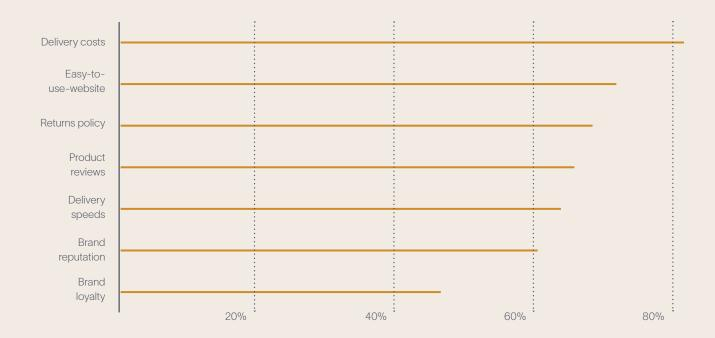
Delivery promises impact sales

Fast shipping and free shipping are incredibly important in deciding where to purchase products.

Eighty-one percent of consumers say delivery costs are the number one consideration when choosing an online retailer, and 62% consider delivery speeds before making an online purchase.

Other critical components include: Easy-to-use websites, return policies, product reviews, brand reputation, and brand loyalty.

All Consumer Responses and Shopper Profiles: How important are each of the following when considering a purchase from an online retailer? (Appendix Table 5)



81% of consumers say delivery costs influence where they shop; 62% said speed does.

Suboptimal delivery options drive consumers away

A striking 93% of consumers source products from other retailers if they can save on shipping and nearly half (48%) do so always. Another 85% search for faster delivery when expectations are not met

All Consumer Responses: If an online retailer's shipping costs or speeds are not satisfactory, will you search elsewhere for better delivery options? (Appendix Table 6)

Top 3 reasons for shopping cart abandonment:

- + Shipping fees / costs are too high
- + Found it cheaper somewhere else
- + Delivery time was too slow

Fast shipping drives revenue

A growing number of consumers are aware of Amazon Prime One-Day and Same-Day Delivery, and 57% of users say it increases the amount of money they spend with Amazon.

All Consumer Responses and Generational Data: How has the availability of the Amazon Prime One-Day Delivery and Same-Day Delivery service(s) impacted how much you purchase from Amazon? (Appendix Table 7)

Usage is especially high with Millennials and Gen Z. More than half (52%) of Millennials use Amazon Prime One-Day Delivery and 40% use Same-Day Delivery. For Gen Z, 56% use One-Day, 36% use Same-Day services.

All Consumer and Generational Data: Indicate your level of awareness / familiarity with each of the Amazon Prime Delivery services below: (Appendix Table 8)

Willingness to search for better delivery promises:

- + 93% say they search for better shipping when costs are too high
- + 85% say they do when delivery times are too long

All Consumer Responses: If an online retailer's shipping costs or speeds are not satisfactory, will you search elsewhere for better delivery options? (Appendix Table 6)

57% of consumers spend more with Amazon because of its one-day and same-day shipping options.

All Consumer and Generational Data: Indicate your level of awareness / familiarity with each of the Amazon Prime Delivery services below: (Appendix Table 8)

Retailers vs. consumers: Fast & free shipping

Retailers say fast shipping is more important to their customers than free shipping. Consumers don't agree.



Importance of free shipping



Retailers vs Consumers: The importance of fast and free shipping (Appendix Table 9)



Delivery promises currently offered by retailers and brands

Few retailers provide fast delivery promises for free. Only 25% offer free, two-day shipping, 10% offer free, one-day shipping, and 8% offer free, same-day shipping. Meanwhile, the most commonly offered free delivery options are 3-4 days and 5-7 days. Consumers say that doesn't exceed their expectations.



Retailers: Which delivery times do you currently offer to your online customers? For which delivery times do you offer free shipping? (Appendix Table 10)

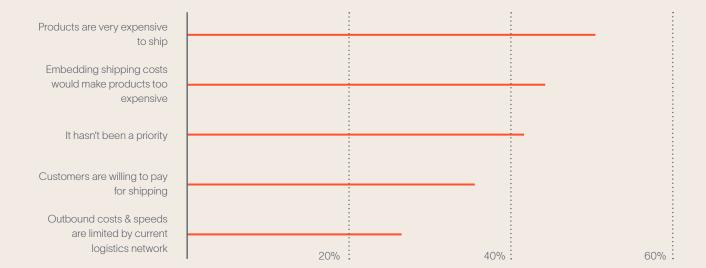
23% of consumers add \$20+ to their carts to get free shipping

All Consumer Responses: :How much more are you willing to spend on an online order to meet free shipping minimums? (Appendix Table 13)

Top 5 reasons for not offering free shipping

Retailers don't want to disappoint their customers, but meeting and exceeding expectations is expensive. The top two reasons for not offering free shipping come down to either absorbing costs or offloading them onto customers by embedding shipping costs into product prices.

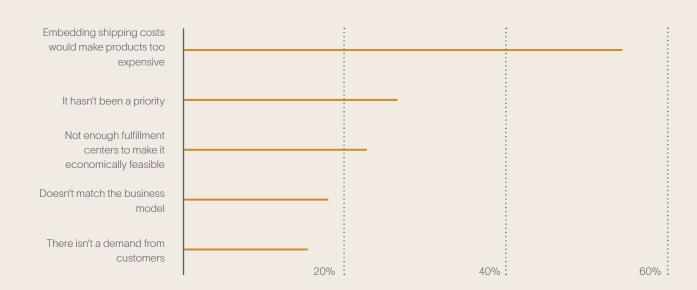
Retailers: What are the reasons you do not currently offer free shipping? (Appendix Table 11)



Top 5 reasons for not offering fast shipping

Fast shipping is expensive, too. Businesses provide similar reasons for not offering fast shipping, as they did for free. Fifty-five percent say they don't offer fast shipping because embedding costs into product prices would make items too expensive and turn customers away.

Retailers: What are the reasons you do not currently offer fast shipping? (Appendix Table 12)



Flexe

12

The cost of doing nothing

Nearly two-thirds (62%) of retailers and brands believe their delivery promises are competitive, but are they? And for how long?

In 2020, Amazon announced it was building 1,500 suburban fulfillment centers to support Same-Day Delivery². Businesses face the very real challenges of eCommerce logistics and the looming threat of Amazon's influence on consumer expectations.

Consumers want convenient delivery options, and that almost always comes down to fast and free. Amazon continues to improve its delivery options because it knows that's what customers want. It's impossible to recreate Amazon's logistics network, but the cost of doing nothing is high. Perhaps that's why 49% of retailers and brands say Amazon's fast delivery promises keep them up at night.

62% of retailers and brands believe their delivery promises are competitive, but are they?

2. Bloomberg, 2020



Demographics & Firmographics

2020 Flexe Omnichannel Consumer Survey Demographics

Shopper Profile	%
Brick & mortar shoppers (prefer shopping in stores, rarely shop online)	15%
Combo shoppers (relatively even balance between online and in-store shopping)	69%
Power shoppers (shop mostly online, rarely in stores)	16%

Year born	%
1945 or earlier (Silent Gen)	4%
1946 - 1964 (Baby Boomer)	26%
1965-1980 (Gen X)	33%
1981-1996 (Millennial)	29%
1997 or later (Gen Z)	8%

2020 Flexe Retailer and Brand Survey Firmographics

Business description	%
Apparel	13%
Auto	2%
Beauty	2%
Consumer Packaged Goods	10%
Department Stores	10%
Discount (Costco, Sam's Club, Dollar General)	1%
Electronics	10%
Footwear/Athletic	2%
General Merchandise (Walmart, etc.)	13%
Grocery	6%
Health Services (CVS, Rite Aid)	4%
Hobby (JoAnn, Hobby Lobby)	1%
Home Furnishings	2%
Home Improvement	9%
Luxury	4%
Sporting Goods/Outdoor	3%
Other	3%

Appendix

Table 1All Consumer Responses and Shopping Profiles: How has the COVID-19 pandemic impacted your online shopping behavior? (n=500)

	All respondents	Mostly online (Power shoppers)	Mix of online & in store (Combo shoppers)	Mostly in stores (Brick & mortar)
Sustained increase in online shopping	49%	62%	52%	26%
Initial increase in online shopping	20%	16%	21%	18%
Little-to-no change in online shopping	29%	21%	26%	53%
Decreased online shopping	3%	1%	1%	3%

Table 2All Consumer Responses and Generational Data: How has the COVID-19 pandemic impacted your online shopping behavior? (n=500)

	All respondents	Gen Z	Millenials	Gen X	Baby Boomers	Silent Generation
Sustained increase in online shopping	49%	56%	62%	46%	39%	40%
Initial increase in online shopping	20%	26%	21%	24%	13%	10%
Little-to-no change in online shopping	29%	15%	16%	29%	46%	50%
Decreased online shopping	3%	3%	1%	1%	2%	-

Table 3All Consumer Responses and Generational Data: How do you expect your online spending to change after the pandemic? (n=446)*

	All respondents	Mostly online (Power shoppers)	Mix of online & in store (Combo shoppers)	Mostly in stores (Brick & mortar)
Will increase	24%	35%	24%	12%
Will not change	59%	51%	59%	67%
Will decrease	17%	14%	17%	21%

All Consumer Responses: How important are each of the following when making an online purchase? (n=500) 0 = Not at all important / 10 = Extremely important

	Important (top 3)	Neutral	Not important (low 3)
Fast shipping	53%	43%	4%
Free shipping	78%	20%	2%

Table 5

All Consumer Responses and Shopping Profiles: How important are each of the following when considering a purchase from an online retailer? (n=500)

	All respondents	Mostly online (Power shoppers)	Mix of online & in store (Combo shoppers)	Mostly in stores (Brick & mortar)
Delivery costs	81%	91%	81%	66%
Easy-to-use website	71%	78%	71%	62%
Returns policy	68%	74%	68%	61%
Product reviews	65%	78%	66%	47%
Delivery speeds	62%	77%	62%	49%
Brand reputation	60%	73%	58%	55%
Brand loyalty	46%	54%	46%	39%
Sustainability initiatives	40%	43%	41%	35%

Table 6

All Consumer Responses: If an online retailer's shipping costs or speeds are not satisfactory, will you search elsewhere for better delivery options? (n=500)

	Better shipping costs	Faster shipping options
Yes, always	48%	30%
Yes, sometimes	45%	55%
Not usually	6%	14%

Table 7 All Consumer Responses and Generational Data: How has the availability of the Amazon Prime One-Day Delivery and Same-Day Delivery service(s) impacted how much you purchase from Amazon? (n=227)

		All respondents	Gen Z	Millennials	Gen X	Baby Boomers	Silent Generation
One-day delivery	Increases total order	56%	46%	63%	56%	49%	50%
	No impact	43%	50%	35%	44%	51%	50%
	Decreases order size	1%	5%	3%	-	-	<u>-</u>
Same-day	Increases total order	58%	55%	62%	62%	62%	25%
	No impact	39%	46%	31%	31%	31%	75%
delivery	Decreases order size	3%	-	7%	7%	7%	-

All Consumer Responses and Generational Data: Indicate your level of awareness / familiarity with each of the Amazon Prime Delivery services below: (n=500)

		All respondents	Gen Z	Millennials	Gen X	Baby Boomers	Silent Generation
One-day delivery	Aware/used	45%	56%	52%	52%	37%	30%
	Aware/not used	46%	31%	40%	40%	54%	60%
	Not aware	9%	13%	8%	8%	9%	10%
Same-day delivery	Aware/used	28%	36%	40%	40%	16%	20%
	Aware/not used	61%	39%	52%	52%	76%	60%
	Not aware	11%	5%	8%	8%	8%	20%

Table 9 Retailers vs Consumers: The importance of fast and free shipping

		Important	Neutral	Not important
Retailers*	Fast shipping	71%	28%	1%
Retailers	Free shipping	64%	34%	2%
Consumers**	Fast shipping	53%	43%	4%
	Free shipping	78%	20%	2%

17 Flexe The Omnichannel Retail Report flexe.com

Table 10Retailers: Which delivery times do you currently offer to your online customers? For which delivery times do you offer free shipping? (n=221)

Shipping times	Available	Available for free
Same-day	21%	8%
One-day	48%	10%
Two-day	77%	25%
3-4 day	75%	45%
5-7 day	66%	58%
8+ days	25%	29%
Does not offer free shipping	-	14%

Retailers: What are the reasons you do not currently offer free shipping? (n=30)

Free shipping

Products are very expensive to ship	50%
Embedding shipping costs would make products too expensive	43%
It hasn't been a priority	40%
Customers are willing to pay for shipping	33%
Outbound costs and speeds are limited by current logistics network	27%

Table 12

Retailers: What are the reasons you do not currently offer fast shipping? (n=40)

Fast shipping

Embedding shipping costs would make products too expensive	55%
It hasn't been a priority	28%
Not enough fulfillment centers to make it economically feasible	25%
Doesn't match the business model	18%
There isn't a demand from customers	15%

Flexe

All Consumer Responses and Shopping Profiles: How much more are you willing to spend on an online order to meet free shipping minimums? (n=500)

All respondents			
\$0 \$1-5 \$6-10 \$11-20 \$20 N/A	12%		
\$1-5	18%		
\$6-10	21%		
\$11-20	17%		
\$20	23%		
N/A	9%		

Table 14

Retailers: How competitive do you believe your delivery promise / delivery options is, compared to your competitors? 1= Not at all competitive / 10 = Extremely competitive (n=221)

	Top 3 box	Neutral	Low 3 box
Total	62%	37%	1%

Table 15

Retailers: To what extent do the Amazon Prime Delivery services pose a threat to your company's eCommerce business? (n=221)

	Top 3 box	Neutral	Low 3 box
Prime One-Day Delivery	47%	36%	17%
Prime Same-Day Delivery	50%	33%	17%

About Flexe

Flexe solves the hardest omnichannel logistics problems for the world's largest retailers and brands. Integrating technology, open logistics networks, and elastic economic models allows Flexe customers to move fast, at scale, and with precision. Founded in 2013 and headquartered in Seattle, Flexe brings deep logistics expertise and enterprise-grade technology to deliver innovative eCommerce fulfillment, retail distribution, same-day delivery, and network capacity programs to the Fortune 500.

www.flexe.com

